# Becoming an online user

# Online user in Norway

### Why do you need to be an online user?

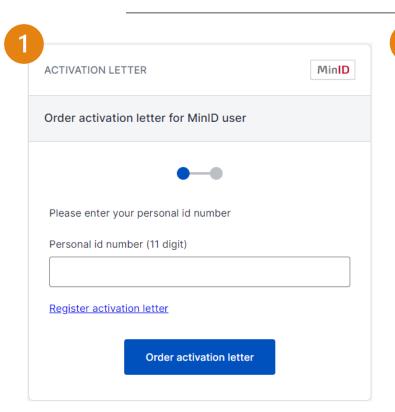
- Required for non-EU/EEA citizens in order to apply for a tax deduction card.
- Necessary for both non-EU/EEA and EU/EEA
- Easy access to public services from national authorities, such as your tax card, book doctor's appointment, social security and sick leave administration, and more

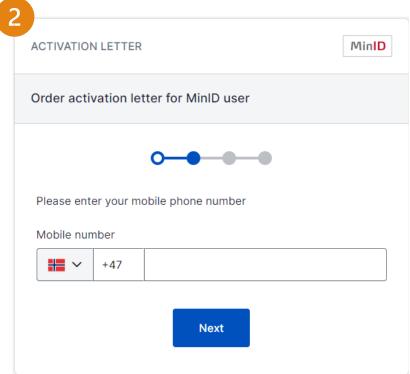
### How to become an online user?

- Most commonly used: BankID. But only accessible once you have a Norwegian bank account.
- Easiest when new in Norway: MinID.
- Read more and choose best option at get an electronic ID and become an online user.



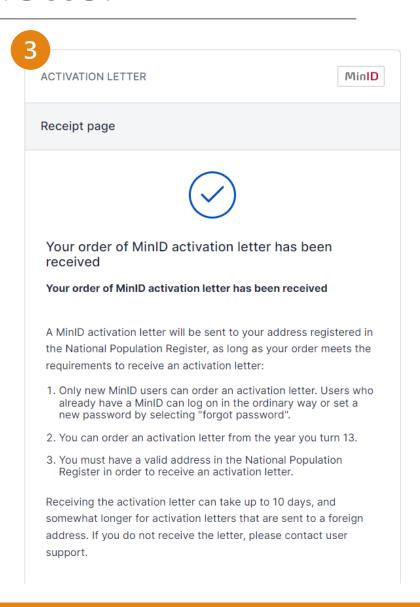
## How to order MinID activation letter



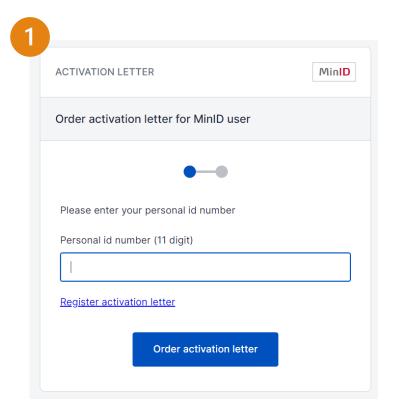


- Go to MinID website
- > Enter the national identity number or D-number.
- Click "Order activation letter"

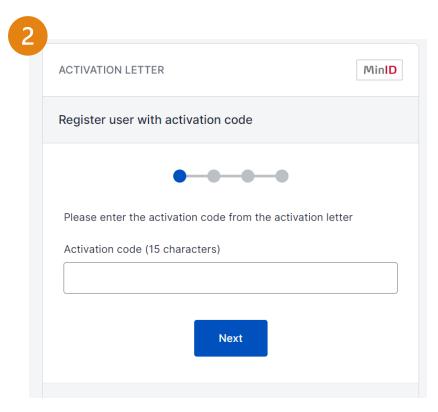
- > Follow the steps.
- In the **receipt page** you will receive relevant information about the delivery date.



# How to register MinID activation letter



➤ Go to the letter registration website.



➤ Enter the activation code that you received and follow the steps there.

- You can either be a user for SMS or you can also download the MinID app.
  Read more information here: <a href="https://eid.difi.no/en/minid">https://eid.difi.no/en/minid</a>
- Your letter can only be sent to the post address you have registered in the national population register.
- ➢ If you did not receive your letter after 10 business days, you can contact ID-porten support at (+47) 800 30 300 or chat with them here.